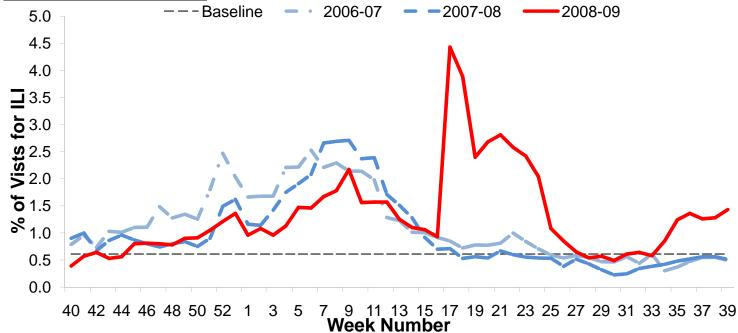
Cook County
Department of Public Health
Cook County Health & Hospitals System

Influenza Surveillance Report Week 39: September 27th – October 3rd, 2009

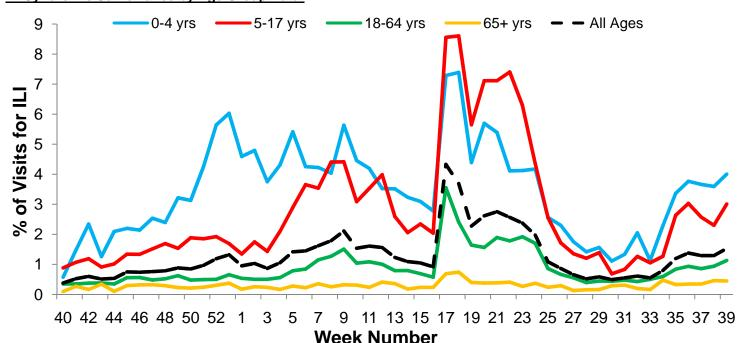
I. Influenza Summary to Date

Influenza surveillance for suburban Cook County** involves the weekly collection of data from a sample of hospitals, private physician's offices, and laboratory data. Our sentinel participants reported the following aggregate measures: Syndromic Surveillance: 1.43% ILI¹, Sentinel Sites: 5.49% ILI². Ninety-four (13.86%) specimens tested by participating laboratories³ were positive for influenza, of which 99% of sub-typed influenza A viruses were 2009 H1N1. The activity of influenza is higher than the influenza-like illness rates reported this week in each of the past two years. To date, suburban Cook County has had 132 hospitalized cases of confirmed 2009 H1N1 and 4 deaths. In week 39, two 2009 H1N1 hospitalizations were reported to CCDPH. In comparison, during the peak of 2009 H1N1 activity in the spring, there were as many as 23 influenza hospitalization reports per week. Thank you to all of our surveillance partners for their help in collecting this information.

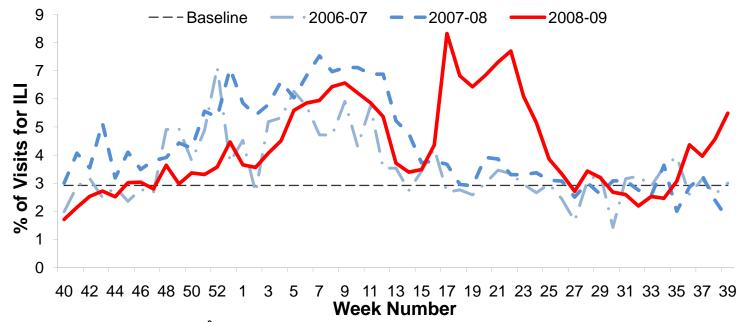




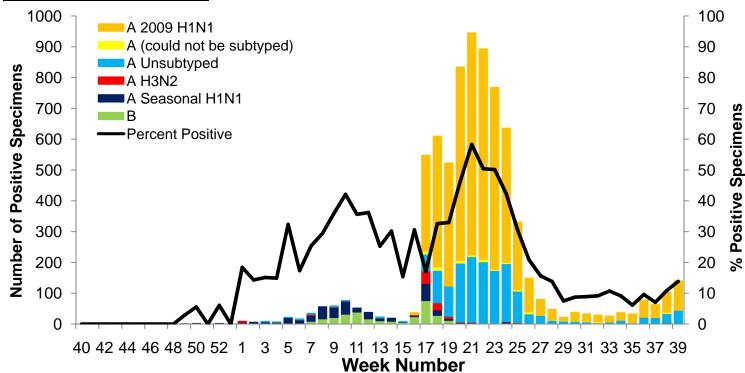
III. Syndromic Surveillance by Age Group Data¹





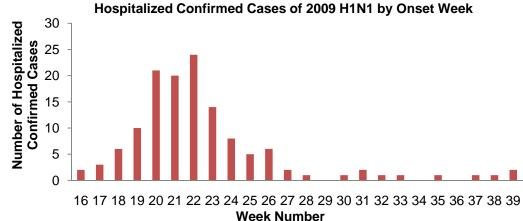


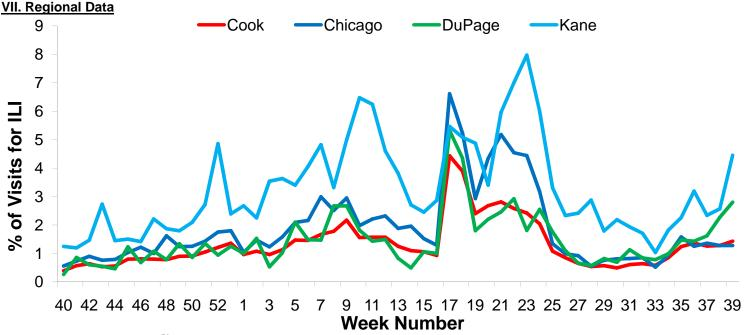
V. Laboratory Surveillance Data³



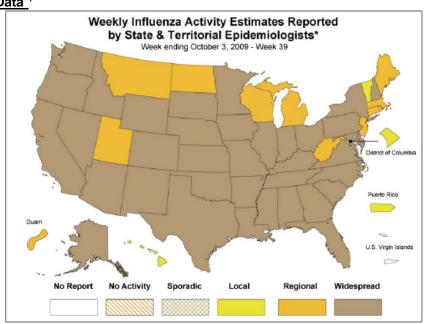
VI. 2009 H1N1 Hospitalization and Death Data⁴

Hospitalized Case Counts	#
Total Cases	132
Total Deaths	4
Incidence by Age	#
0-4	29
5-24	42
25-49	36
50-64	20
65+	5
Incidence by Region	#
North	39
West	33
Southwest	24
South	36





VIII. Illinois and U.S. Data^{5†}



* This map indicates geographic spread & does not measure the severity of influenza activity

(All data are preliminary and may change as more reports are received.)

For further information about influenza activity see: <u>City of Chicago Surveillance Report</u>, <u>IDPH Surveillance Report</u>, <u>CDC Surveillance Report</u>, <u>Distribute National Surveillance</u>.

- Syndromic surveillance influenza-like-illness (ILI) syndrome is defined as a symptom complex fever and cough or sore throat from ESSENCE. 32 hospital EDs participate in ESSENCE. ILI = # of ED visits for ILI / total # of ED visits.
- ILI is defined as fever ≥ 100°F, cough and/or sore throat in the absence of a known cause other than influenza. 5 hospital EDs and 8 physician offices are participating CDC sentinel sites.
- 3. Laboratory surveillance includes viral culture, RT-PCR, and the rapid antigen test. Not all cases are suburban Cook County Residents. Participating laboratories: IDPH, NSUHS, and ACL.
- 4. Hospitalization and death data are only for suburban Cook County residents (excludes Evanston, Skokie, Oak Park, and Stickney).
- 5. http://www.cdc.gov/flu/weekly/index.htm
- † No activity: no laboratory confirmed cases of influenza and no reported increase in cases of ILI.

Sporadic: small number of laboratory confirmed influenza cases or a single laboratory confirmed influenza in a single region of the state.

Local: Outbreaks of influenza or increases in ILI and recent laboratory confirmed influenza in a single region of the state.

Regional: Outbreaks of influenza or increases in ILI and recent laboratory confirmed influenza in at least two but less than half the region of the state.

Widespread: Outbreaks of influenza or increases in ILI cases and recent laboratory confirmed influenza in at least half the region in the state.