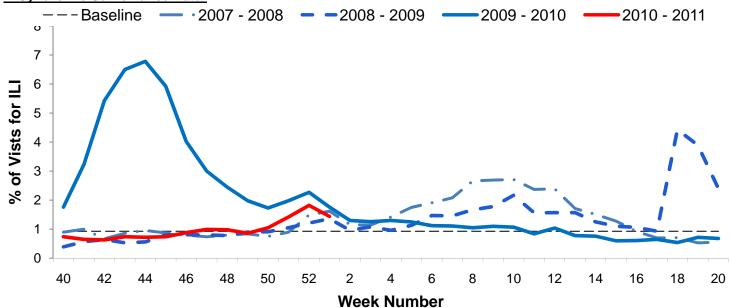


# Influenza Surveillance Report Week 1: Jan 2<sup>nd</sup> – Jan 8<sup>th</sup>, 2011

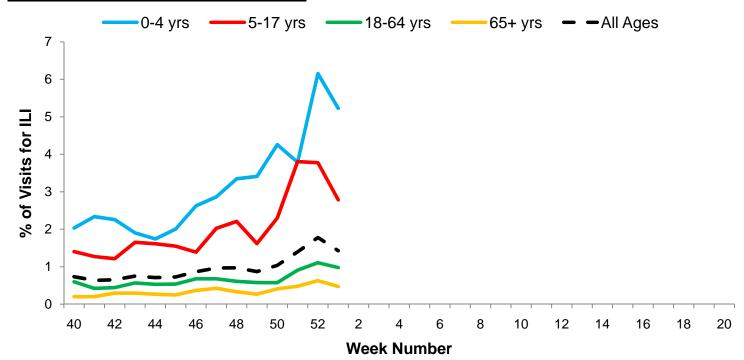
#### I. Influenza Summary to Date

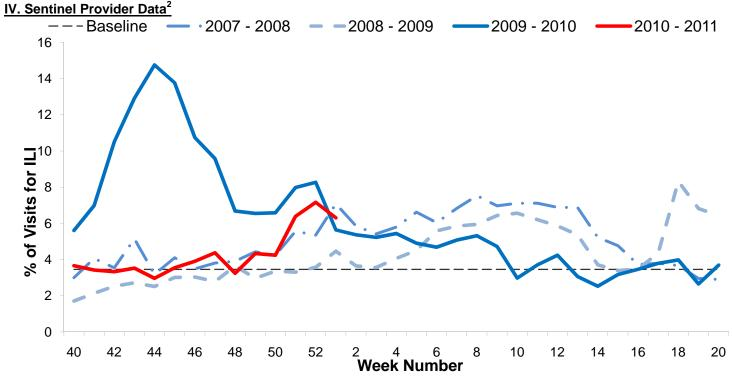
Influenza surveillance for suburban Cook County\*\* involves the weekly collection of data from a sample of hospitals, private physician's offices, and laboratory data. Our sentinel participants reported the following aggregate measures: Syndromic Surveillance: 1.44% ILI¹, Sentinel Sites: 6.31% ILI². Thirty-nine (10.24%) specimens tested by participating laboratories were positive for influenza (37 influenza A and 2 influenza B). Of the positive influenza A isolates, twenty-five (67.57%) were H3N2 and twelve (32.43%) were H1N1. The risk of influenza infection is moderate. Since October 3<sup>rd</sup>, 2010 (week 40), suburban Cook County has had 7 confirmed cases of influenza intensive care unit (ICU) hospitalizations. During week 1, one ICU hospitalization due to influenza infection was reported to CCDPH. Thank you to all of our surveillance partners for their help in collecting this information.

### II. Syndromic Surveillance Data<sup>1</sup>

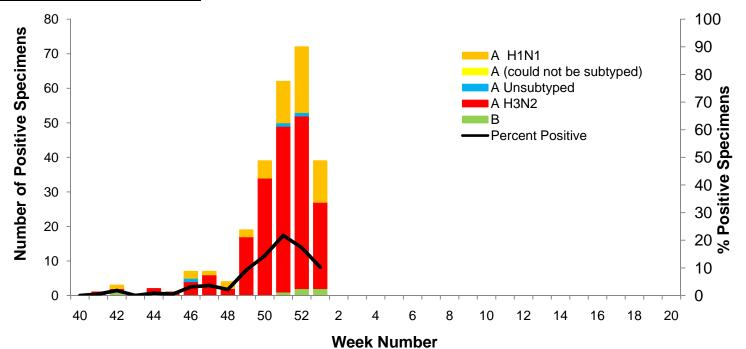


#### III. Syndromic Surveillance by Age Group Data<sup>1</sup>



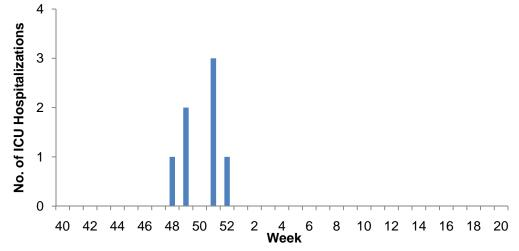


## V. Laboratory Surveillance Data<sup>3</sup>



### VI. 2009 H1N1 Hospitalization and Death Data4

Hospitalized Case Counts	#
Total Cases	7
Incidence by Age	#
0-4	0
5-24	0
25-49	2
50-64	4
65+	1
Incidence by Region	#
North	2
West	1
Southwest	1
South	3





# VIII. Illinois and U.S. Data<sup>5†</sup>

42

46

44

48

50

40

1

0

A Weekly Influenza Surveillance Report Prepared by the Influenza Division Weekly Influenza Activity Estimates Reported by State and Territorial Epidemiologists\*

2

Week Number

8

10

12

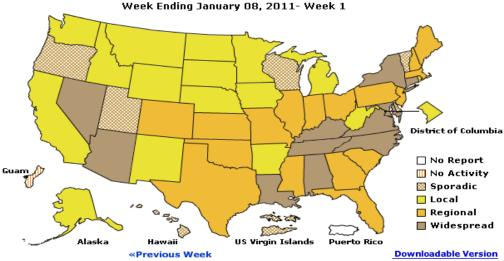
14

16

18

20

52



\*This map indicates geographic spread and does not measure the severity of influenza activity.

(All data are preliminary and may change as more reports are received.)

For further information about influenza activity see: <u>City of Chicago Surveillance Report</u>, <u>IDPH Surveillance Report</u>, <u>CDC Surveillance Report</u>, <u>Distribute National Surveillance</u>.

- 1. Syndromic surveillance influenza-like-illness (ILI) syndrome is defined as a symptom complex fever and cough or sore throat from ESSENCE. 32 hospital EDs participate in ESSENCE. ILI = # of ED visits for ILI / total # of ED visits.
- 2. ILI is defined as fever ≥ 100°F, cough and/or sore throat in the absence of a known cause other than influenza. 5 hospital EDs and 8 physician offices are participating CDC sentinel sites.
- 3. Laboratory surveillance includes viral culture, RT-PCR, and the rapid antigen test. Not all cases are suburban Cook County Residents. Participating laboratories: IDPH, NSUHS, and ACL.
- 4. Hospitalization and death data are only for suburban Cook County residents (excludes Evanston, Skokie, Oak Park, and Stickney). Data includes reported cases for the presented week.
- 5. <a href="http://www.cdc.gov/flu/weekly/index.htm">http://www.cdc.gov/flu/weekly/index.htm</a>
- No activity: no laboratory confirmed cases of influenza and no reported increase in cases of ILI.

**Sporadic**: small number of laboratory confirmed influenza cases or a single laboratory confirmed influenza in a single region of the state.

Local: Outbreaks of influenza or increases in ILI and recent laboratory confirmed influenza in a single region of the state.

**Regional**: Outbreaks of influenza or increases in ILI and recent laboratory confirmed influenza in at least two but less than half the region of the state.

Widespread: Outbreaks of influenza or increases in ILI cases and recent laboratory confirmed influenza in at least half the region in the state.