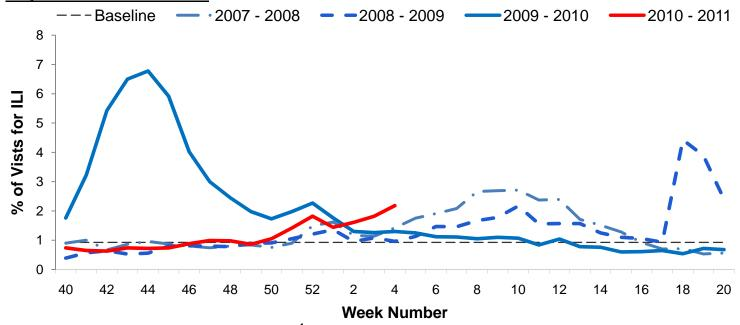


Influenza Surveillance Report Week 4: Jan 23rd – Jan 29th, 2011

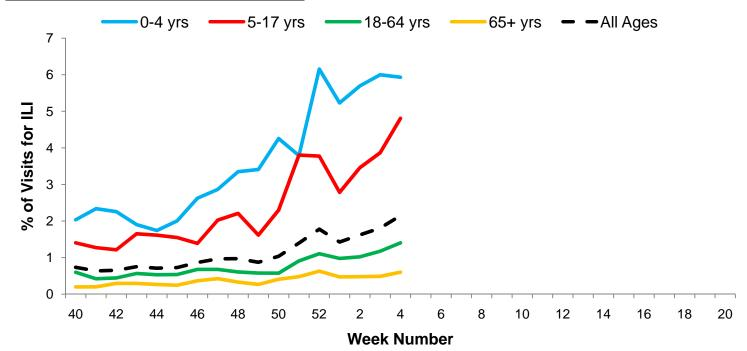
I. Influenza Summary to Date

Influenza surveillance for suburban Cook County** involves the weekly collection of data from a sample of hospitals, private physician's offices, and laboratory data. The current level of influenza activity is high. Our sentinel participants reported the following aggregate measures: Syndromic Surveillance: 2.18% ILI¹, Sentinel Sites: 9.62% ILI². One hundred sixty (26.53%) specimens tested by participating laboratories were positive for influenza (128 influenza A and 32 influenza B). Of the subtyped influenza A isolates, sixty-four (51.2%) were H3N2 and sixty-one (48.8%) were H1N1. Since October 3rd, 2010 (week 40), suburban Cook County has had 24 confirmed cases of influenza-associated intensive care unit (ICU) hospitalizations. During week 4, 9 ICU hospitalizations due to influenza infection were reported to CCDPH. Thank you to all of our surveillance partners for their help in collecting this information.

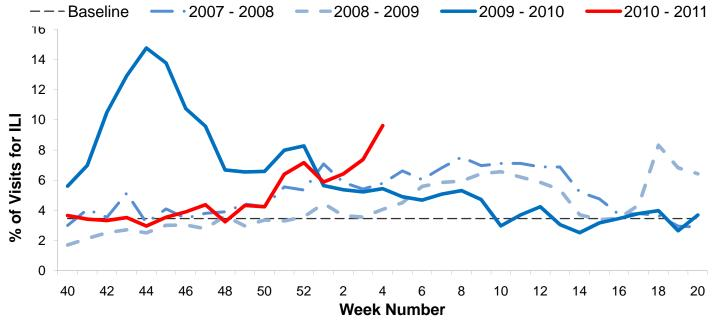
II. Syndromic Surveillance Data¹



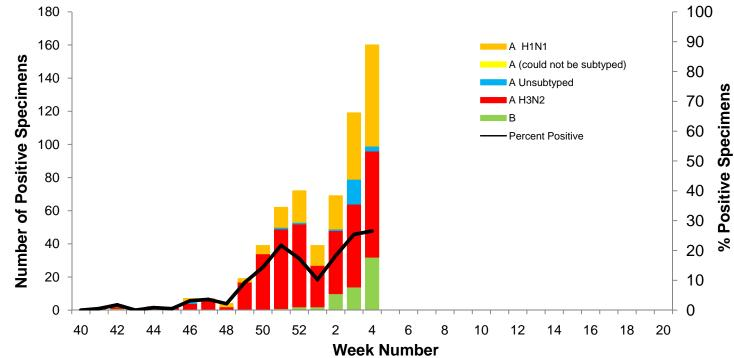
III. Syndromic Surveillance by Age Group Data¹



IV. Sentinel Provider Data²

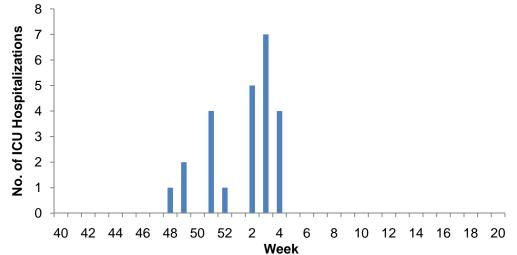


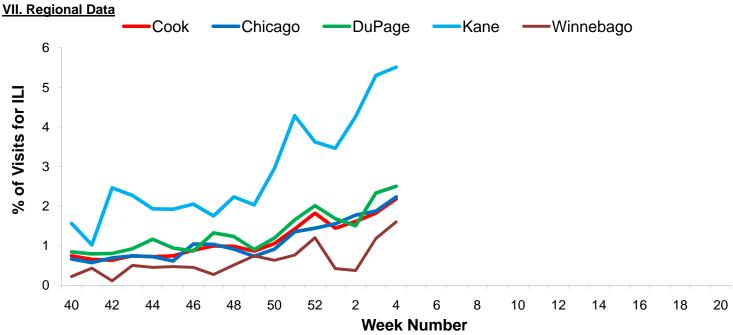
V. Laboratory Surveillance Data³



VI. ICU Hospitalization Data⁴

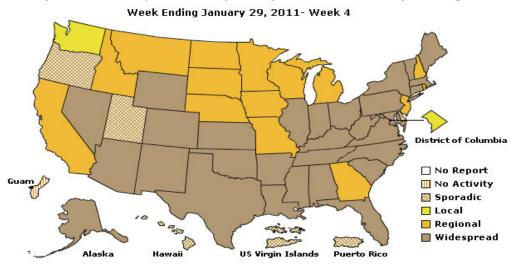
Hospitalized Case Counts	#
Total Cases	24
Incidence by Age	#
0-4	2
5-24	2
25-49	6
50-64	7
65+	6
Unknown	1
Incidence by Region	#
North	11
West	4
Southwest	2
South	7





VIII. Illinois and U.S. Data^{5†}

A Weekly Influenza Surveillance Report Prepared by the Influenza Division Weekly Influenza Activity Estimates Reported by State and Territorial Epidemiologists*



*This map indicates geographic spread and does not measure the severity of influenza activity.

(All data are preliminary and may change as more reports are received.)

For further information about influenza activity see: <u>City of Chicago Surveillance Report</u>, <u>IDPH Surveillance Report</u>, <u>CDC Surveillance Report</u>, <u>Distribute National Surveillance</u>.

- 1. Syndromic surveillance influenza-like-illness (ILI) syndrome is defined as a symptom complex fever and cough or sore throat from ESSENCE. 32 hospital EDs participate in ESSENCE. ILI = # of ED visits for ILI / total # of ED visits.
- ILI is defined as fever ≥ 100°F, cough and/or sore throat in the absence of a known cause other than influenza. 5 hospital EDs and 8 physician offices are participating CDC sentinel sites.
- 3. Laboratory surveillance includes viral culture, RT-PCR, and the rapid antigen test. Not all cases are suburban Cook County Residents. Participating laboratories: IDPH, NSUHS, and ACL.
- 4. ICU hospitalization data are only for suburban Cook County residents (excludes Evanston, Skokie, Oak Park, and Stickney). Data includes reported cases for the presented week.
- 5. http://www.cdc.gov/flu/weekly/index.htm
- No activity: no laboratory confirmed cases of influenza and no reported increase in cases of ILI.

Sporadic: small number of laboratory confirmed influenza cases or a single laboratory confirmed influenza in a single region of the state.

Local: Outbreaks of influenza or increases in ILI and recent laboratory confirmed influenza in a single region of the state.

Regional: Outbreaks of influenza or increases in ILI and recent laboratory confirmed influenza in at least two but less than half the region of the state.

Widespread: Outbreaks of influenza or increases in ILI cases and recent laboratory confirmed influenza in at least half the region in the state.