COOK COUNTY DEPARTMENT OF PUBLIC HEALTH

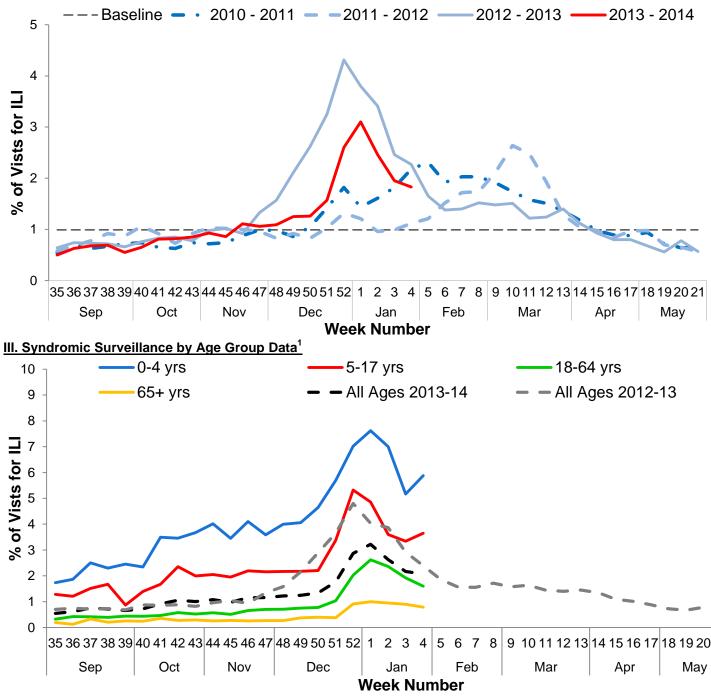


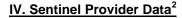
Influenza Surveillance Report Week 4: Jan 19th – Jan 25th, 2014

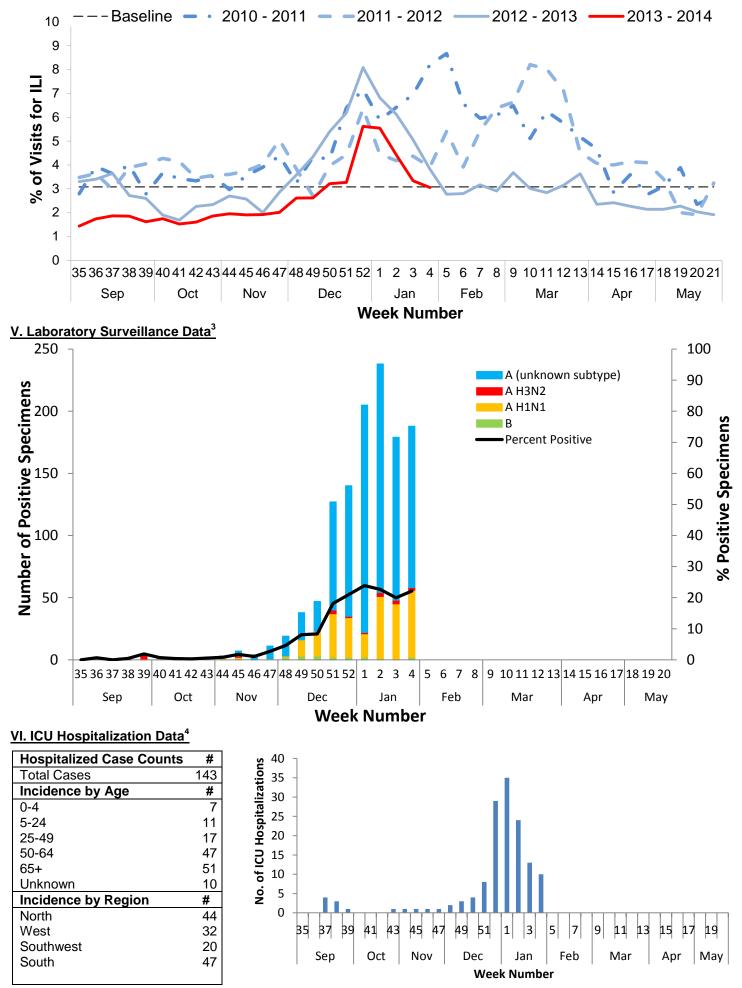
I. Influenza Summary to Date

Influenza surveillance for suburban Cook County** involves the weekly collection of data from a sample of hospitals, private physician's offices, and laboratory data. The risk for influenza infection is currently high. Our sentinel participants reported the following aggregate measures: Syndromic Surveillance: 1.83% ILI¹, Sentinel Sites: 3.05% ILI². 22.1% of tested specimens were positive for influenza (130 influenza A unknown subtype [subtyping not performed], 2 influenza A H3N2, 54 influenza A H1N1, 2 influenza B). Since Week 35 (8/25/2013), suburban Cook County has had 143 cases of influenza-associated intensive care unit (ICU) hospitalizations. During week 4, 10 ICU hospitalizations due to influenza infection were reported to CCDPH. Thank you to all of our surveillance partners for their help in collecting this information.

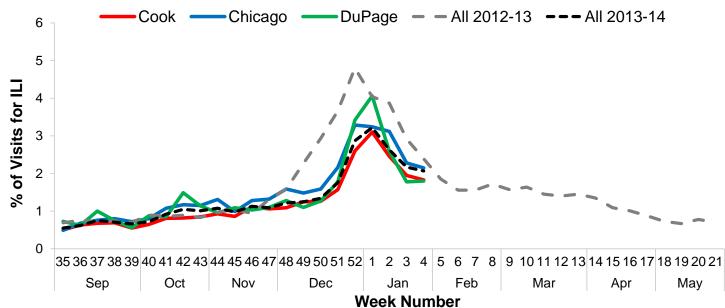
II. Syndromic Surveillance Data¹





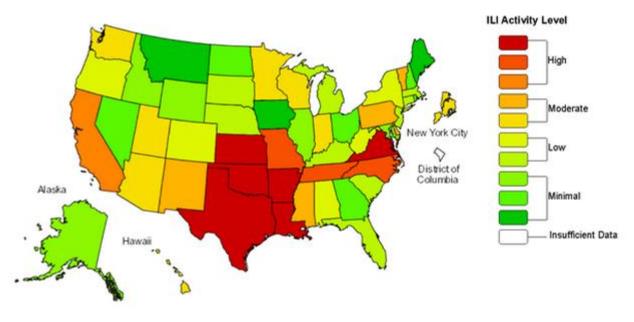


VII. Regional Data



VIII. United States Data[†]





(All data are preliminary and may change as more reports are received.)

For further information about influenza activity see: City of Chicago Surveillance Report, IDPH Surveillance Report, CDC Surveillance Report, Distribute National Surveillance.

- 1. Syndromic surveillance influenza-like-illness (ILI) syndrome is defined as a symptom complex fever and cough or sore throat from ESSENCE. 45 hospital EDs participate in ESSENCE. ILI = # of ED visits for ILI / total # of ED visits.
- ILI is defined as fever ≥ 100°F, cough and/or sore throat in the absence of a known cause other than influenza. 8 hospital EDs and 3 physician
 offices are participating CDC sentinel sites.
- 3. Laboratory surveillance includes viral culture, RT-PCR, and the rapid antigen test. Not all cases are suburban Cook County Residents. Participating laboratories: IDPH, NSUHS, and ACL.
- 4. Hospitalization and death data are only for suburban Cook County residents (excludes Evanston, Skokie, Oak Park, and Stickney). Data includes reported cases for the presented week.
- 5. http://www.cdc.gov/flu/weekly/index.htm
- † This map uses the proportion of outpatient visits to health care providers for influenza-like illness to measure the ILI activity level within a state.